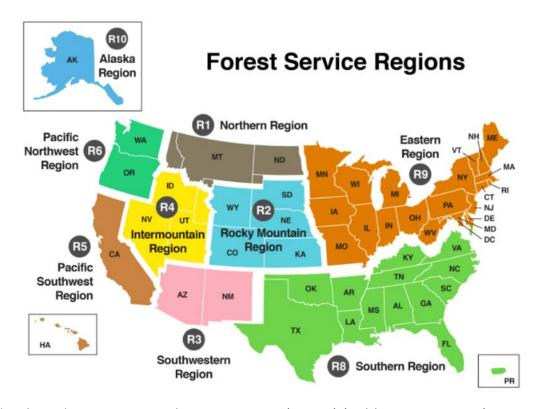


Recreation Fee Program Accomplishment Highlights 2021



Federal Lands Recreation Enhancement Act (FLREA) (Public Law 108-447) projects and activities performed in fiscal year 2021.

Regions	Repair Maintenance	Visitor Services	Law Enforcement	Habitat Restoration	Fee Agreements	Collections Overhead
Region 01	\$1,912,116	\$561,824	\$73,908	\$112,023	\$188,196	\$86,967
Region 02	\$2,447,589	\$1,458,129	\$197,945	\$91,346	\$32,514	\$493,220
Region 03	\$4,124,089	\$2,213,247	\$745,480	\$392,761	\$729,361	\$1,070,965
Region 04	\$2,284,256	\$1,554,077	\$102,097	\$19,000	\$1,559	\$280,643
Region 05	\$3,342,646	\$2,659,727	\$272,025	\$171,340	\$1,208	\$337,084
Region 06	\$5,843,471	\$3,318,033	\$126,021	\$7,492	\$13,184	\$610,756
Region 08	\$3,957,486	\$1,593,139	\$96,951	\$184,027	\$361	\$576,050
Region 09	\$2,437,341	\$680,933	\$253,714	\$64,078	\$21,210	\$212,035
Region 10	\$516,645	\$686,881	\$0	\$0	\$0	\$0
Total	\$26,865,639	\$14,725,990	\$1,868,141	\$1,042,067	\$987,593	\$3,667,720



Northern Region, Region 1 Recreation Fee Program Accomplishment Highlights 2021



	and delivined performed in needly year 2021.							
National Forests	Repair Maintenance	Visitor Services	Law Enforcement	Habitat Restoration	Fee Agreements	Collections Overhead		
Beaverhead- Deerlodge	\$137,691	\$16,969	\$7,942	\$0	\$0	\$4,576		
Bitterroot	\$80,134	\$39,955	\$24,094	\$3,400	\$0	\$14,178		
Custer-Gallatin	\$443,880	\$49,100	\$0	\$24,973	\$0	\$26,535		
Dakota Prairie Grasslands	\$24,639	\$3,358	\$0	\$0	\$0	\$202		
Flathead	\$276,347	\$3,168	\$0	\$0	\$188,196	\$0		
Helena - Lewis and Clark	\$231,112	\$73,671	\$15,762	\$5,335	\$0	\$4,899		
Idaho Panhandle	\$142,829	\$70,293	\$0	\$0	\$0	\$12,000		
Kootenai	\$123,480	\$185,704	\$7,107	\$69,500	\$0	\$6,375		
Lolo	\$385,402	\$29,500	\$10,000	\$5,000	\$0	\$15,000		
Nez Perce-Clearwater	\$66,602	\$90,106	\$9,003	\$3,815	\$0	\$3,202		
Total	\$1,912,116	\$561,824	\$73,908	\$112,023	\$188,196	\$86,967		



Rocky Mountain Region, Region 2 Recreation Fee Program Accomplishment Highlights 2021



				,		
National Forests	Repair Maintenance	Visitor Services	Law Enforcement	Habitat Restoration	Fee Agreements	Collections Overhead
Arapaho-Roosevelt	\$318,884	\$250,960	\$48,812	\$3,758	\$32,514	\$177,370
Bighorn	\$31,777	\$23,800	\$6,100	\$13,300	\$0	\$28,810
Black Hills	\$500,944	\$55,905	\$0	\$0	\$0	\$0
GMUG	\$119,309	\$101,928	\$8,000	\$0	\$0	\$10,633
Medicine Bow-Routt	\$573,621	\$34,719	\$45,000	\$0	\$0	\$175,290
Nebraska	\$47,128	\$9,175	\$969	\$0	\$0	\$1,970
Pike-San Isabel	\$100,175	\$144,351	\$13,583	\$70,725	\$0	\$35,655
Rio Grande	\$36,530	\$50,534	\$0	\$0	\$0	\$16,629
San Juan	\$22,765	\$125,950	\$55,336	\$0	\$0	\$0
Shoshone	\$154,361	\$223,630	\$15,145	\$3,563	\$0	\$19,962
White River	\$542,095	\$437,177	\$5,000	\$0	\$0	\$26,901
Total	\$2,447,589	\$1,458,129	\$197,945	\$91,346	\$32,514	\$493,220



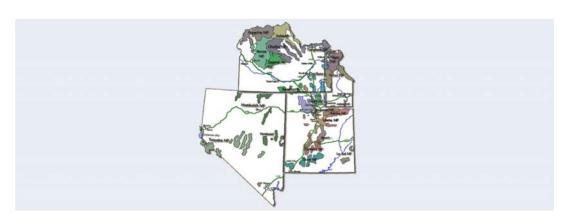
Southwestern Region, Region 3 Recreation Fee Program Accomplishment Highlights 2021



				,		
National Forests	Repair Maintenance	Visitor Services	Law Enforcement	Habitat Restoration	Fee Agreements	Collections Overhead
Apache-Sitgreaves	\$10,993	\$57,071	\$0	\$0	\$0	\$0
Carson	\$13,129	\$96,073	\$0	\$0	\$0	\$1,962
Cibola	\$221,102	\$89,421	\$69,709	\$0	\$0	\$62,138
Coconino	\$1,303,638	\$332,814	\$272,234	\$0	\$0	\$374,820
Coronado	\$491,441	\$534,655	\$3,455	\$0	\$0	\$138,241
Gila	\$103,428	\$257,223	\$1,922	\$0	\$0	\$11,296
Kaibab	\$201,074	\$49,761	\$23,160	\$0	\$0	\$43,236
Lincoln	\$61,743	\$60,665	\$0	\$0	\$0	\$9,206
Prescott	\$119,942	\$153,899	\$50,000	\$0	\$144	\$166,169
Santa Fe	\$122,599	\$185,247	\$0	\$0	\$0	\$33,564
Tonto	\$1,475,000	\$396,418	\$325,000	\$392,761	\$729,217	\$230,333
Total	\$4,124,089	\$2,213,247	\$745,480	\$392,761	\$729,361	\$1,070,965



Intermountain Region, Region 4 Recreation Fee Program Accomplishment Highlights 2021



and douvines performed in head year 2021.								
National Forests	Repair Maintenance	Visitor Services	Law Enforcement	Habitat Restoration	Fee Agreements	Collections Overhead		
Ashley	\$355,737	\$197,776	\$4,000	\$0	\$0	\$12,000		
Boise	\$190,067	\$4,220	\$15,225	\$4,000	\$1,559	\$18,807		
Bridger-Teton	\$416,652	\$460,150	\$34,713	\$5,000	\$0	\$8,317		
Caribou-Targhee	\$74,181	\$56,282	\$6,856	\$10,000	\$0	\$0		
Dixie	\$58,249	\$7,453	\$0	\$0	\$0	\$0		
Fishlake	\$7,484	\$0	\$0	\$0	\$0	\$0		
Humboldt-Toiyabe	\$113,665	\$152,566	\$0	\$0	\$0	\$2,743		
Manti-LaSal	\$197,588	\$23,389	\$21,049	\$0	\$0	\$22,577		
Payette	\$40,281	\$21,949	\$4,500	\$0	\$0	\$0		
Salmon-Challis	\$173,930	\$346,629	\$0	\$0	\$0	\$0		
Sawtooth	\$13,313	\$103,948	\$0	\$0	\$0	\$0		
Uinta-Wasatch- Cache	\$643,109	\$179,715	\$15,754	\$0	\$0	\$216,199		
Total	\$2,284,256	\$1,554,077	\$102,097	\$19,000	\$1,559	\$280,643		
Ashley	\$355,737	\$197,776	\$4,000	\$0	\$0	\$12,000		
Boise	\$190,067	\$4,220	\$15,225	\$4,000	\$1,559	\$18,807		
Bridger-Teton	\$416,652	\$460,150	\$34,713	\$5,000	\$0	\$8,317		



Pacific Southwest Region, Region 5 Recreation Fee Program Accomplishment Highlights 2021



National Forests	Repair Maintenance	Visitor Services	Law Enforcement	Habitat Restoration	Fee Agreements	Collections Overhead
Angeles	\$615,965	\$155,500	\$20,051	\$2,257	\$0	\$25,579
Cleveland	\$36,943	\$370,875	\$0	\$0	\$0	\$0
Eldorado	\$142,577	\$92,000	\$70,329	\$1,595	\$0	\$0
Inyo	\$165,156	\$260,828	\$8,000	\$0	\$0	\$14,000
Klamath	\$95,595	\$0	\$0	\$0	\$0	\$0
Lake Tahoe Basin MU	\$12,662	\$46,440	\$0	\$821	\$1,208	\$3,104
Lassen	\$175,912	\$0	\$0	\$0	\$0	\$37,526
Los Padres	\$25,588	\$52,501	\$4,419	\$2,979	\$0	\$11,329
Mendocino	\$84,547	\$31,516	\$26,226	\$594	\$0	\$3,000
Modoc	\$31,828	\$24,779	\$2,017	\$4,511	\$0	\$0
Plumas	\$150,657	\$5,000	\$0	\$0	\$0	\$12,000
San Bernardino	\$501,241	\$339,996	\$19,162	\$119,049	\$0	\$50,000
Sequoia	\$106,018	\$283,301	\$18,115	\$12,310	\$0	\$46,831
Shasta-Trinity	\$109,457	\$522,006	\$0	\$0	\$0	\$0
Sierra	\$61	\$6,869	\$5,000	\$10,000	\$0	\$0
Six Rivers	\$113,552	\$22,918	\$0	\$0	\$0	\$15,000
Stanislaus	\$74,055	\$94,745	\$0	\$17,224	\$0	\$28,512
Tahoe	\$900,832	\$350,453	\$98,706	\$0	\$0	\$90,203
Total	\$3,342,646	\$2,659,727	\$272,025	\$171,340	\$1,208	\$337,084



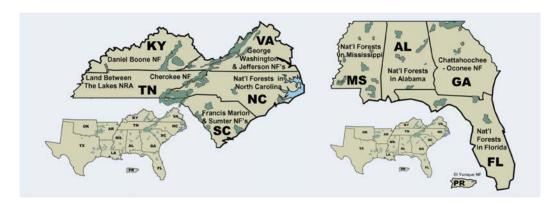
Pacific Northwest Region, Region 6 Recreation Fee Program Accomplishment Highlights 2021



National Forests	Repair Maintenance	Visitor Services	Law Enforcement	Habitat Restoration	Fee Agreements	Collections Overhead
Columbia R. Gorge NSA	\$131,446	\$24,360	\$1,705	\$0	\$0	\$4,700
Colville	\$5,945	\$32,324	\$0	\$0	\$0	\$27,000
Deschutes	\$621,352	\$368,376	\$0	\$0	\$0	\$68,529
Fremont-Winema	\$47,040	\$29,850	\$2,139	\$0	\$0	\$240
Gifford Pinchot	\$697,622	\$876,927	\$13,300	\$0	\$0	\$15,036
Malheur	\$77,330	\$3,546	\$0	\$0	\$0	\$0
Mt. Baker- Snoqualmie	\$963,034	\$212,169	\$59,174	\$0	\$0	\$61,420
Mt. Hood	\$459,179	\$142,089	\$662	\$5,625	\$0	\$0
Ochoco	\$22,930	\$26,511	\$0	\$0	\$7,000	\$6,064
Okanogan- Wenatchee NFs	\$556,491	\$615,125	\$3,146	\$0	\$0	\$182,773
Olympic	\$196,867	\$156,240	\$18,010	\$1,000	\$0	\$0
Rogue River - Siskiyou	\$124,507	\$53,856	\$23,055	\$867	\$6,184	\$10,984
Siuslaw	\$1,421,979	\$168,679	\$0	\$0	\$0	\$75,810
Umatilla	\$123,484	\$63,725	\$0	\$0	\$0	\$8,450
Umpqua	\$171,132	\$392,506	\$4,830	\$0	\$0	\$38,420
Wallowa-Whitman	\$41,979	\$65,548	\$0	\$0	\$0	\$71,624
Willamette	\$181,154	\$86,202	\$0	\$0	\$0	\$39,706
Total	\$5,843,471	\$3,318,033	\$126,021	\$7,492	\$13,184	\$610,756



Southern Region, Region 8 Recreation Fee Program Accomplishment Highlights 2021



National Forests	Repair Maintenance	Visitor Services	Law Enforcement	Habitat Restoration	Fee Agreements	Collections Overhead
Chattahoochee- Oconee	\$448,927	\$16,073	\$0	\$0	\$0	\$17,877
Cherokee	\$728,603	\$81,974	\$0	\$0	\$0	\$75,481
Daniel Boone	\$295,408	\$33,325	\$33,000	\$0	\$0	\$15,330
El Yunque	\$7,746	\$234,316	\$0	\$0	\$0	\$0
Francis Marion- Sumter	\$143,491	\$48,482	\$1,000	\$0	\$0	\$7,616
George Washington and Jefferson	\$231,645	\$613,110	\$0	\$17,186	\$0	\$74,107
Kisatchie	\$143,937	\$2,820	\$950	\$0	\$0	\$0
NFs of Alabama	\$91,556	\$9,390	\$5,345	\$0	\$201	\$9,928
NFs of Florida	\$92,492	\$40,477	\$0	\$90,000	\$160	\$13,269
NFs of Mississippi	\$221,156	\$2,500	\$0	\$0	\$0	\$0
NFs of North Carolina	\$1,286,673	\$14,825	\$5,460	\$0	\$0	\$300,351
NFs of Texas	\$223,330	\$199,315	\$30,196	\$76,841	\$0	\$0
Ouachita	\$25,949	\$62,043	\$11,000	\$0	\$0	\$15,091
Ozark-St. Francis	\$16,573	\$234,489	\$10,000	\$0	\$0	\$47,000
Total	\$3,957,486	\$1,593,139	\$96,951	\$184,027	\$361	\$576,050



Eastern Region, Region 9 Recreation Fee Program Accomplishment Highlights 2021



National Forests	Repair Maintenance	Visitor Services	Law Enforcement	Habitat Restoration	Fee Agreements	Collections Overhead
Allegheny	\$109,528	\$14,459	\$14,460	\$0	\$13,688	\$0
Chequamegon- Nicolet	\$249,782	\$103,286	\$30,656	\$0	\$0	\$19,713
Chippewa	\$109,323	\$30,318	\$10,000	\$0	\$0	\$0
Green Mountain	\$40,948	\$8,800	\$0	\$0	\$6,422	\$0
Hiawatha	\$49,017	\$10,961	\$0	\$0	\$0	\$5,000
Hoosier	\$34,286	\$2,427	\$3,880	\$0	\$0	\$4,850
Huron-Manistee	\$246,923	\$80,374	\$29,000	\$10,000	\$0	\$58,000
Mark Twain	\$74,578	\$17,113	\$142	\$0	\$0	\$56,554
Midewin National Tallgrass Prairie	\$6,946	\$6,747	\$0	\$0	\$0	\$0
Monongahela	\$196,459	\$13,554	\$0	\$0	\$0	\$5,522
Ottawa	\$30,354	\$1,882	\$4,000	\$3,600	\$1,100	\$10,156
Shawnee	\$70,025	\$20,705	\$0	\$0	\$0	\$0
Superior	\$659,983	\$283,298	\$151,737	\$50,478	\$0	\$0
Wayne	\$227,129	\$19,678	\$9,839	\$0	\$0	\$13,549
White Mountain	\$332,060	\$67,331	\$0	\$0	\$0	\$38,691
Total	\$2,437,341	\$680,933	\$253,714	\$64,078	\$21,210	\$212,035



Alaska Region, Region 10 Recreation Fee Program Accomplishment Highlights 2021



Federal Lands Recreation Enhancement Act (FLREA) (Public Law 108-447) projects and activities performed in fiscal year 2021.

National Forests	Repair Maintenance	Visitor Services	Law Enforcement	Habitat Restoration	Fee Agreements	Collections Overhead
Chugach	\$72,861	\$42,660	\$0	\$0	\$0	\$0
Tongass	\$443,784	\$644,221	\$0	\$0	\$0	\$0
Total	\$516,645	\$686,881	\$0	\$0	\$0	\$0